# SCIENTIFIC **Reports**

Received: 18 July 2016 Accepted: 29 September 2016 Published: 14 October 2016

## **OPEN** Scent marking in Sunda clouded leopards (Neofelis diardi): novel observations close a key gap in understanding felid communication behaviours

Maximilian L. Allen<sup>1</sup>, Heiko U. Wittmer<sup>2</sup>, Endro Setiawan<sup>3</sup>, Sarah Jaffe<sup>4</sup> & Andrew J. Marshall<sup>4</sup>

Intraspecific communication is integral to the behavioural ecology of solitary carnivores, but observing and quantifying their communication behaviours in natural environments is difficult. Our systematic literature review found that basic information on scent marking is completely lacking for 23% of all felid species, and information on 21% of other felid species comes solely from one study of captive animals. Here we present results of the first systematic investigation of the scent marking behaviours of Sunda clouded leopards in the wild. Our observations using motion-triggered video cameras in Indonesian Borneo are novel for clouded leopards, and contrary to previous descriptions of their behaviour. We found that clouded leopards displayed 10 distinct communication behaviours, with olfaction, scraping, and cheek rubbing the most frequently recorded. We also showed that males make repeated visits to areas they previously used for marking and that multiple males advertise and receive information at the same sites, potentially enhancing our ability to document and monitor clouded leopard populations. The behaviours we recorded are remarkably similar to those described in other solitary felids, despite tremendous variation in the environments they inhabit, and close a key gap in understanding and interpreting communication behaviours of clouded leopards and other solitary felids.

Intraspecific communication is an important aspect of a species' behavioural ecology, and the success of communication attempts can have important fitness effects for individuals. Consequently, documenting and understanding the various ways animals communicate has long been a foundation of behavioural studies<sup>1</sup>. Despite substantial interest in the topic, observing and quantifying communication behaviours of cryptic species in natural environments-especially carnivores that are increasingly restricted to remote and inaccessible habitats-has historically been difficult<sup>2-4</sup>. The advent of motion-triggered video cameras has greatly improved our ability to study communication in cryptic carnivores<sup>3,5,6</sup>, with recent results highlighting the functional role of scent marking and other communication behaviours in interactions that affect individual fitness and social organization (e.g. refs 7-9).

Solitary felids, like many mammals, rely upon scent for indirect communication and social interaction. The functional role of scent marking varies little among felids: it is predominantly used to mark and defend territories<sup>3,10</sup> and to advertise for and select mates<sup>7,8</sup>. The presence of specific behaviours associated with scent marking, however, appears to vary considerably among felid species and lineages (Fig. 1). At present, it is difficult to ascertain whether these differences in communication are related to phylogeny, ecology or simply the lack of basic information on scent marking as data are lacking for 23% of all felid species (Fig. 1), and information on 21% of other felid species is solely from one study of captive animals (i.e. ref. 11).

<sup>1</sup>Department of Forest and Wildlife Ecology, University of Wisconsin, 1630 Linden Drive, Madison, WI 53706, USA. <sup>2</sup>School of Biological Sciences, Victoria University of Wellington, PO Box 600, Wellington 6140, New Zealand. <sup>3</sup>Gunung Palung National Park Bureau, West Kalimantan, 78851, Indonesia. <sup>4</sup>Department of Anthropology, Program in the Environment, and School for Natural Resources and Environment, University of Michigan, Ann Arbor, MI, 48109, USA. Correspondence and requests for materials should be addressed to M.L.A. (email: maximilian.allen@ wisc.edu)

Species Domestic Cat (Felis domesticus) Wildcat (F. silvertris) Chinese Desert Cat (F. bieti))	Scraping •	Urine Spraying •	Faecal Deposition	Clawing Trees	Cheek Rubbing •	Rolling •	Olfaction •	Flehmen Response	Literature Cited 48,49,50 9,11
Sand Cat (F. margaria) Black-footed Cat (F. nigripes) Jungle Cat (F. chaus)		•	•	:	•	•		:	11 4,11 11
Pallas Cat (Olocolobus manul) Rusty Spotted Cat (Prionaillurus rubiginosus) Asian Leopard Cat (P. bengalensis) Fishing Cat (P. viverrinus)	•	•		•	•			•	
Flat-headed Cat (P. planiceps)				•				•	
Puma (Puma concolor) Jaguarundi (Herpailurus yagouaroundi) Cheetah (Acinonyx jubatus)	•	•	•	•	•	•	•	•	5,6,51 11,52 53,54
Iberian Lynx (Lynx pardinus )         European Lynx (L. hynx )         Canada Lynx (L. canadensis )         Bobcat (L. rufus )			•	:	:	•	:	•	55 7,11 11,56 10,57
Ocelot ( <i>Leopardus pardalis</i> ) Margay ( <i>L. wiedii</i> ) Andean Mountain Cat ( <i>L. jacobita</i> )	•	•	•	•	•		•	•	11,58 52,59,60
Pampas Cat (L. colocolo) Geoffrey's Cat (L. geoffroyi) Kodkod (L. guigna) Southern Tigrina (L. guttulus) Northern Tigrina (L. igrinus)	:	•	•	•	:			•	11 11,61 16,60
Caracal (Caracal caracal) African Golden Cat (Profelis aurata) Serval (Leptailurus serval)	•	•	•	:	•		•	•	11,62 11,63 11
Bay Cat (Catopuma badia) Asian Golden Cat (C. temminckii) Marbled Cat (Pardofelis marmorata)	•	•		•	•			•	11
African Lion (Panthera leo) Jaguar (P. onca) Leopard (P. parclus)	•	•	•	•	•	•	•		64,65,66 5,64 28,30
Snow Leopard (Uncia uncia) Formosan Clouded Leopard (N. nebulosa)	•	•	•	•	•	•	•	•	3,67 2,29,68
Sunda Clouded Leopard (N. diardi)	•	•	٠	٠	٠	•	•	•	This Study

**Figure 1. Communication behaviours reported for each felid lineage.** We conducted a systematic search of peer-reviewed journals to determine the occurrence of seven different communication behaviours in all felid species. Species in bold are those for which there are no published studies on communication behaviours.

Clouded leopards (Formosan clouded leopard, *Neofelis nebulosa*, in mainland Asia and Taiwan; Sunda clouded leopard, *Neofelis diardi*, in Borneo and Sumatra) are medium sized felids (males weigh up to 25 kg<sup>12</sup>). They are primarily nocturnal<sup>13–16</sup>, hunt a diversity of terrestrial and arboreal prey<sup>17–20</sup>, and are among the most cryptic and understudied of all felids<sup>17,21–23</sup>. The Bornean subspecies of the Sunda clouded leopard (*N. d. borneensis*) is classified as Endangered on the IUCN Red List, primarily due to habitat loss and fragmentation<sup>24</sup>. Despite some recent advances in understanding the general biology and distribution of clouded leopards (e.g. ref. 12), their social organization and forms of communication remain largely unknown. The lack of documented scent marking behaviours has led researchers to conclude that clouded leopards do not rely on scent to mark or maintain territories<sup>17</sup>. This, however, appears implausible given the various forms of scent marking behaviours recorded among felids, including those in the "*Panthera*" lineage (Fig. 1). Indeed, recent observations of a single clouded leopard rubbing its cheek on a scent station<sup>25</sup>, as well as clouded leopards often being photographed with what

appears to be a flehmen response<sup>26</sup>, hint at the importance of scent in the species' ecology.

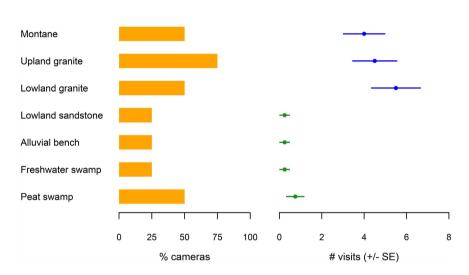
Here we present results of our systematic investigation of the scent marking behaviours of Sunda clouded leopards in Gunung Palung National Park, West Kalimantan, Indonesian Borneo. We used motion-triggered video cameras to record the presence and scent marking behaviour of clouded leopards among the distinct forest types in our study area. Observations of identified individuals allowed us to determine baseline behaviour at communication sites and test a series of hypotheses about (a) spatial distribution among forest types, (b) visitation rates and fidelity to scent marking sites, and (c) differences in the frequency of observed communication behaviours (Table 1). First, due to differences among forest types in elevation, productivity and the abundance of potential prey species, we hypothesized that the occurrence of clouded leopards and their communication behaviours in the study area would differ among forest types. Second, research on other felids (e.g., pumas, Puma concolor<sup>5</sup>; snow leopards, Panthera unica<sup>27</sup>; tigers, Panthera tigris<sup>3</sup>) has shown that sites where communication behaviours are exhibited are visited repeatedly by multiple individuals. We thus hypothesized that clouded leopards would also exhibit fidelity to sites used for communication and that multiple individuals would use the same sites. Third, we hypothesized that communication behaviours would be exhibited at varying frequencies. Based on other species in the Panthera lineage (see Fig. 1), we expected the most frequently exhibited behaviours would be scraping, urine spraying and faecal marking<sup>3,28,29</sup>. Our observations are the first in-depth study of communication behaviours in clouded leopards, and close a key gap in our knowledge of communication behaviours among solitary felids.

#### Results

**Overview.** We documented 65 clouded leopard visits to 13 of the 28 (or 46.6%) monitoring sites. We documented communication behaviours at 9 monitoring sites (32.1% of all cameras, 69.2% of cameras where we

Туре	Behaviour	Definition
Scent Marking	Scraping	Raking their hind feet through the substrate and then sometimes urinating and/or defecating on the scraped mound of material
	Urine Spraying	Spraying urine backwards onto a tree trunk or other vertical surface
	Faecal Deposition	Defecating; also called "faecal marking" in some studies
Body Rubbing	Cheek Rubbing	Rubbing their cheek on a tree trunk or other object
	Claw Marking	Raking, gouging, or gripping a tree trunk with their claws
	Rolling	Rolling back and forth on the ground; also called "vegetation flattening" in some studies
	Tail Wrapping	Wrapping their tail around a vertical tree trunk
Vocalizing	Vocalizations	Making calls or other sounds
Investigating	Olfaction	Sniffing to investigate cues and signals, noted by the clouded leopard's nose within one head length of a scrape or other cue; also called "sniffing" in some studies
	Flehmen Response	Lifting their head and curling back their upper lip, sometimes arching its neck backwards, in order to expose their vomeronasal organ

### Table 1. Descriptions of the nine scent marking, body rubbing, and investigative behaviours.



**Figure 2.** Clouded leopard occurrence and visitation rates in seven forest types (arranged from highest elevation at top to lowest elevation at bottom). The left panel shows the percent of cameras in each forest type that recorded clouded leopards. The right panel shows the mean visitation rate in each forest type; visitation rates were significantly higher in the three highest elevation forest types (blue symbols) compared to the lower elevation forest types (green symbols).

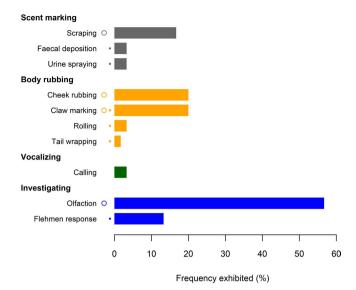
.....

recorded clouded leopards). We identified a minimum of 9 (6 males, 3 females) individual clouded leopards based on their unique spot patterns, but were unable to conclusively determine the identity of the clouded leopards in 13 of the 65 visits (20.0%). We did not document any consorting pairs of mates, but did record adult females and juveniles travelling together on 3 occasions (5.0%).

**Distribution among forest types.** We documented clouded leopards in each of our seven forest types. Presence of clouded leopards generally increased with elevation, with at least 50% of cameras recording leopards in each of the three highest elevation habitats (montane, upland granite, and lowland granite) while an average of only 31% of lowland cameras recorded them (Fig. 2). The mean number of site visits by clouded leopards differed significantly among forest types ( $F_6 = 2.61$ , p = 0.048). Mean visitation was significantly higher in lowland granite, upland granite, and montane forests than in alluvial bench, freshwater swamp, lowland sandstone, and peat swamp forests (Fig. 2).

**Fidelity to Scent Marking Sites.** Among the sites visited by clouded leopards, those where communication behaviours were recorded were visited more often ( $\overline{x} = 6.7 \pm 1.2$  *SE* visits) than those where they were not ( $\overline{x} = 1.3 \pm 0.3$  *SE*) (df = 11, t = 2.20, p = 0.013). The vast majority (n = 60, 92.3%) of our clouded leopard observations were from sites where communication behaviours were recorded.

Among sites associated with communication behaviours, 7 were used by multiple individuals ( $\overline{x} = 2.3 \pm 0.3$  SE individuals/camera, range = 1–4). Overlap appeared generally restricted to males ( $\overline{x} = 1.9 \pm 0.3$  SE individuals per site, range = 1–3), as we did not document any females overlapping in their use of sites.



**Figure 3.** The frequency of communication behaviours observed in clouded leopards, divided into four types of behaviours. Within each group, frequencies did not differ significantly between behaviours sharing the same symbol to the left of the bars; behaviours with different symbols differed significantly.

At sites associated with communication behaviours, we documented a visit by an individual clouded leopard every 117.7 ( $\pm$ 15.6 *SE*) days. Individuals who visited the same site multiple times did so on average every 65.7 ( $\pm$ 6.3 *SE*, range 29.7–103.0) days.

**Communication Behaviours.** We documented three distinct scent marking behaviours: scraping (at 16.7% of visits, Video 1), urine spraying (3.3% of visits, Video 2) and scat deposition (3.3% of visits) (Table 1). When scraping was exhibited, clouded leopards usually created one scrape (90% of events), but in one case an individual created two adjacent scrapes. All observations of urine spraying were associated with spraying only one object. Among scent marking behaviours, scraping was exhibited significantly more frequently than either urine spraying (p = 0.030) or scat deposition (p = 0.030) (Fig. 3).

We documented four distinct body rubbing behaviours: cheek rubbing (at 20.0% of visits, Video 3), claw marking (10.0% of visits), rolling (3.3% of visits) and tail wrapping (1.7% of visits, Video 4) (Table 1). Among body rubbing behaviours, cheek rubbing was exhibited significantly more frequent than rolling (p = 0.008) and tail wrapping (p = 0.002), but was not significantly more frequent than claw marking ( $df = 1, X^2 = 1.63, p = 0.201$ ) (Fig. 3).

We also documented vocalizations (at 3.3% of visits) (Video 6), which were among our least frequently exhibited behaviours.

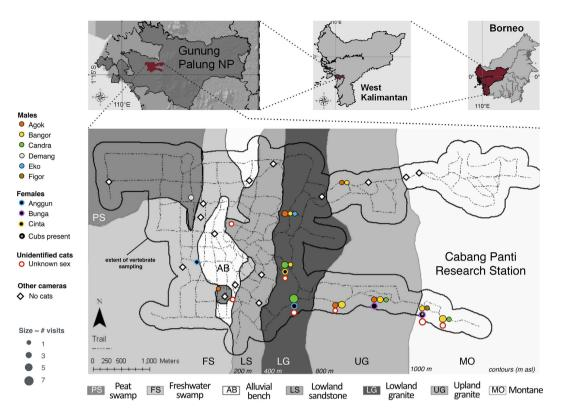
We documented two investigative behaviours: olfaction (at 56.7% of visits) and flehmen response (13.3% of visits) (Table 1, Video 5). Among investigative behaviours, olfaction was exhibited significantly more frequently than flehmen response (df=1,  $X^2$ =22.9, p < 0.0001, Fig. 3).

Clouded leopards investigated the results of communication behaviours (during 58.3% of visits) more frequently than they produced cues and signals (38.3% of visits, df = 1,  $X^2 = 4.04$ , p = 0.045). When analysed by individual behaviour, olfaction was exhibited significantly more frequently than the most frequent scent marking (scraping, df = 1,  $X^2 = 19.0$ , p < 0.0001) and body rubbing (cheek rubbing, df = 1,  $X^2 = 15.5$ , p < 0.0001) behaviours.

#### Discussion

Results from our video recordings revealed that Sunda clouded leopards displayed 10 distinct communication behaviours. One of these behaviours-tail wrapping-has not been previously reported in any felid. Olfaction, scraping, and cheek rubbing were the most commonly recorded communication behaviours. In addition, we showed that males made repeated visits to areas they had previously used for marking and that multiple males advertised and received information at the same site (*sensu* community scrapes<sup>5</sup>). While our observations are novel for clouded leopards, and contrary to previous descriptions of their behaviour (e.g. ref. 17), the behaviours we recorded are remarkably similar to those described in other solitary felids, including species in the Panthera lineage (e.g. ref. 3–5 and 28–30). Our observations thus close a key gap in understanding and interpreting communication behaviours of clouded leopards and other solitary felids. Our findings are also a call for others to record behavioural observations for elusive species, especially other felids for whom such information is still missing.

Despite the relatively short duration of our study, we documented clouded leopards using 10 different communication behaviours (grouped into scent marking, body rubbing, vocalizing, and investigating). The use of diverse communication behaviours in clouded leopards is consistent with observations from other species of the *Panthera* lineage (Fig. 1), and overall appear most similar to leopards (*Panthera pardus*<sup>28,30</sup>) or snow leopards




**Figure 4. Our study area in Gunung Palung National Park in West Kalimantan, Borneo.** The figure was created with Keynote 6.2.2 /S 8.3 (top three panels; https://web.archive.org/web/20030207075958/http://www.esri.com/software/arcgis/index.html) and a trail map created in ArcGIS in 2010, version unknown (bottom panel; www.arcgis.com). The cameras and locations of individual clouded leopards are noted.

(e.g. ref. 4 and 29). Clouded leopards also appear similar in social organization, with males overlapping and (presumably) competing at scent marking areas, and females infrequently overlapping. Because they are similar in form and frequency to other felids, including the *Panthera* lineage, the functional ecology of clouded leopard scent marking and communication behaviours are also likely similar. Specifically, clouded leopard scent marking is likely used for intraspecific communication, with functions including both territorial marking and finding and selecting mates.

It is possible, of course, that clouded leopards also exhibit unique forms of communication, as suggested by previous studies (e.g. ref. 17), and this may include unique forms and functions of scent marking. For example, we documented tail wrapping, where the clouded leopard wrapped its tail around a tree trunk, once during the sampling period–although ongoing camera sampling in our study area has since led to at least one additional observation of this behaviour. Tail wrapping does not appear to have been previously described in literature for any other felid species, and may be unique to clouded leopards. Clouded leopards are known for their arboreal behaviours, including hanging from tree limbs from their claws and using their notably long tails for balance<sup>22</sup>. The wrapping of their tails around objects on trails may be related to this, or it may be used intentionally to leave scent, as with other forms of body rubbing.

Clouded leopards are among the most cryptic and understudied of all felids, and what little information is available is often anecdotal<sup>22,23,31</sup>. To date, only two telemetry studies have been conducted<sup>32,33</sup>, highlighting significant knowledge gaps regarding population abundances and spatial organisation (e.g. ref. 21). Our discovery of clouded leopard scent marking, their fidelity to identified scent marking areas and the use of the same scent marking areas by different males has the potential to help overcome existing limitations studying the ecology of clouded leopards. Specifically, repeated visits of identifiable individuals to scent marking areas should help improve accuracy of population estimates using non-invasive remote cameras<sup>34</sup>. The fidelity of clouded leopards and fitting them with telemetry collars. Such studies are urgently needed to develop effective conservation strategies for this endangered carnivore in Borneo.

While the variation we observed in clouded leopard abundance among the seven forest types and along the elevational gradient in our study site is intriguing, data are too few at present to warrant firm conclusions. As in other species, habitat use by clouded leopards is likely a trade-off between maximizing short and long-term access to forage and mates while simultaneously minimizing exposure to possible threats<sup>35</sup>. While forest types in our study area are known to differ in terms of productivity<sup>36,37</sup>, the link between variation in productivity and prey availability or other resources for clouded leopards remains unknown. Determining possible differences in prey availability among forest types, together with detailed location data from individual clouded leopards fitted



**Figure 5.** An example of how individual clouded leopards can be distinguished based on their unique spot **patterns.** The top and bottom photographs show the same male, while the middle photograph shows a different individual male.

with telemetry devices, would be required to understand forest type use and selection patterns in the study area, including the selection of sites for communication.

Our results highlight the remarkable similarities in communication behaviours among felids in the *Panthera* lineage, despite tremendous variation in the environments they inhabit. Because basic information on communication and scent marking is still missing for many species, we suggest that future research should now focus on understanding individual-, sex- and age-specific differences in the form or function of scent marking for felid species. This will require extensive field efforts and studies over longer time periods due to known seasonal differences in scent marking<sup>3,8,38</sup>. Species-specific results, such as those we have presented, are necessary to understand the evolution and ecology of intraspecific communication in felids. Many felids are rare and threatened, and the findings provided from such studies will inform the ecology and conservation of felids on both local and global scales.

#### **Materials and Methods**

**Study Area.** We conducted our study in Gunung Palung National Park, West Kalimantan, Indonesia (Fig. 4), a 1,084 km<sup>2</sup> area comprising a diversity of forest types from coastal mangroves to montane forests<sup>39</sup>. We gathered all data in a well-established trail system around the Cabang Panti Research Station (1°13'S, 110°7′E<sup>37</sup>). Our research trails traverse elevations from 5 to 1119 m asl and seven contiguous forest types (in order of increasing elevation): peat swamp, freshwater swamp, alluvial bench, lowland sandstone, lowland granite, upland granite, and montane<sup>40–42</sup>. Forest types differ in soil type, drainage, floristic composition, plant productivity, and mammal densities<sup>36,37,41–43</sup>, and likely the abundance of potential prey species for clouded leopards.

**Field Methods.** We placed motion-triggered video cameras (Bushnell TrophyCam, Overland Park, KS) at 28 locations to monitor wildlife from June 2015 to February 2016 (n = 5,419 trap nights). We placed four cameras in each of the seven forest types ( $\bar{x} = 193.5 \pm 5.6$  SE days per camera, range 114–232), along established monitoring trails at locations we thought would increase our probability to encounter wildlife, including clouded leopards (e.g., trail intersections and ridge lines). We set the cameras to record a 20 s video every time motion was detected, with a 10 s refractory period before becoming active again. The data in this study were collected through non-invasive methods, and no animals were handled, drugged, or harmed. The research was conducted in accordance with the policies of the University of Michigan IACUC.

We watched all video recordings to identify those that included clouded leopards. We categorized clouded leopards in these videos as male or female (based on genitalia) and noted whether they were mature or immature (immature individuals were identified based on their association with an adult female). When possible, we identified individuals using their unique spot patterns (Fig. 5). We also recorded all communication behaviours displayed by clouded leopards during each visit, including scent markings, body rubbings, investigative behaviours and vocalizations.

**Data Analyses.** We used program R version 3.2.2<sup>44</sup>, and set alpha at 0.05 for all statistical analyses. We first calculated summary statistics; this included calculating visitation rates (as a ratio estimator<sup>45</sup>) by dividing visits for a given individual by the number of days a site was monitored by a camera. We then examined spatial and temporal patterns in clouded leopard distribution and communication behaviours, including their (a) spatial distribution and visitation among forest types, (b) fidelity (repeated visits) to specific localities, and (c) relative frequencies of exhibition of different behaviours.

To test if the visitation of clouded leopards varied among the seven forest types, we used a generalized linear model with a Poisson link, with the number of visits as the dependent variable and the forest type as the independent variable.

To quantify if repeated use of distinct sites was occurring, we compared visitation rates of sites with and without observed communication behaviours using a two-tailed t-test<sup>46</sup>. We determined the mean and range of the number of individuals using the same site, and the time interval (i.e. visitation rate) between consecutive visits.

To test if clouded leopards varied in their display of different communication behaviours, we used a series of chi-square tests<sup>46</sup>. For rare behaviours (n < 5 occurrences), we instead used a Fisher's exact test<sup>46</sup>; in these cases, we report only the *p* values. In these analyses we included only the visits to sites where we had documented communication behaviours. We then tested if clouded leopards varied in their exhibition of producing (scent marking and body rubbing) behaviours and investigative behaviours using a chi-square test.

We performed systematic searches using Web of Science databases to review the literature on communication behaviours for each felid lineage<sup>47</sup> (Fig. 1). We searched for each species (using the common name followed by the scientific name) with the combination of keywords: "scent," "scrape", "communication," "sniff", "olfaction", "rolling", and "claw". We then read any publication from peer-reviewed journals published in English (while excluding obvious mismatches), and noted any documented communication and scent marking behaviours. In some cases (<5%, and never for species for which we report no publications) we were not able to obtain publications from obscure or out-of-print journals. For Fig. 1 we added the publication with the most documented communication behaviours, and then any other publications that added at least one other communication behaviour for the species<sup>2-7,9-11,48-68</sup>.

#### References

- 1. Davies, N. B., Krebs, J. R. & West, S. A. An introduction to behavioural ecology. Wiley-Blackwell, New York, NY (2012).
- 2. Ahlborn, G. G. & Jackson, R. M. Marking in free-ranging snow leopards in west Nepal: a preliminary assessment. *Proceedings of the* 5th International Snow Leopard Symposium, 25–49 (1986).
- 3. Smith, J. L. D., McDougal, C. & Miquelle, D. Scent marking in free-ranging tigers, Panthera tigris. Anim. Behav. 37, 1–10 (1989).

- Molteno, A. J., Sliwa, A. & Richardson P. R. K. The role of scent marking in a free-ranging, female black-footed cat (*Felis nigripes*). J. Zool. 245, 35–41 (1998).
- 5. Harmsen, B. J., Foster, R. J., Gutierrez, S. M., Marin, S. Y. & Doncaster, C. P. Scrape-marking behavior of jaguars (*Panthera onca*) and pumas (*Puma concolor*). J. Mammal. **91**, 1225–1234 (2010).
- Allen M. L., Wittmer, H. U. & Wilmers, C. C. Puma communication behaviors: understanding functional use and variation among sex and age classes. *Behaviour* 151, 819–840 (2014).
- Vogt, K., Zimmerman, F., Kolliker, M. & Breitenmoser, U. Scent-marking behaviour and social dynamics in a wild population of Eurasian lynx *Lynx lynx. Behav. Process.* 106, 98–106 (2014).
- 8. Allen, M. L. et al. The role of scent marking in mate selection by female pumas (Puma concolor). PLoS One 10, e0139087 (2015).
- Pineiro, A. & Barja, I. Evaluating the function of wildcat faecal marks in relation to the defence of favourable hunting areas. *Ethol. Ecol. and Evol.* 27, 161–172 (2015).
- 10. Bailey, T. N. Social organization in a bobcat population. J. Wildl. Manage. 38, 435-446 (1974).
- 11. Mellen, J. D. A comparative analysis of scent-marking, social and reproductive behavior in 20 species of small cats. *Am. Zool.* **33**, 151–166 (1993).
- 12. Hearn, A. et al. Predicted distribution of the Sunda clouded leopard Neofelis diardi (Mammalia: Carnivora: Felidae) on Borneo. Raff. Bull. Zool. 33, 149–156 (2016).
- 13. Cheyne, S. M. & Macdonald, D. W. Wild felid diversity and activity patterns in Sabangau peat-swamp forest, Indonesian Borneo. *Oryx* 45, 119–124 (2011).
- 14. Bernard, H. et al. Camera-trapping survey of mammals in and around Imbak Canyon Conservation Area in Sabah, Malaysian Borneo. Raff. Bull. Zool. 61, 861–870 (2013).
- 15. Hearn, A. *et al.* Insights into the spatial and temporal ecology of the Sunda clouded leopard *Neofelis diardi. Raff. Bull. Zool.* **61**, 871–875 (2013).
- Ross, J., Hearn, A. J., Johnson, P. J. & Macdonald, D. W. Activity patterns and temporal avoidance by prey in response to Sunda clouded leopard predation risk. J. Zool. 290, 96–106 (2013).
- 17. Rabinowitz, A., Andau, P. & Chai, P. P. The clouded leopard in Malaysian Borneo. Oryx 22, 107–111 (1987).
- Lloyd, E., Kreeltiyutanont, K., Prabnasuk, J., Grassman, L. I. & Borries, C. Observation of Phayre's leaf monkeys mobbing a clouded leopard at Phu Khieo Wildlife Sanctuary (Thailand). *Mammalia* 70, 158–159 (2006).
- Matsuda, I., Tuuga, A. & Higashi, S. Clouded leopard (*Neofelis diardi*) predation on proboscis monkeys (*Nasalis larvatus*) in Sabah, Malaysia. Primates 49, 227–231 (2008).
- Bernard, H., Baking, E. L., Matsubayashi, H. & Ahmad, A. H. Records of Bornean felids in and around Tabin Wildlife Reserve, Sabah, Malaysia. Cat News 56, 4–7 (2012).
- 21. Wilting, A., Fischer, F., Bakar, S. A. & Linsenmair, K. E. Clouded leopards, the secretive top-carnivore of South-East Asian rainforests: their distribution, status and conservation needs in Sabah, Malaysia. *BMC Ecol.* **6**, 16 (2006).
- 22. Chiang, P.-J. Ecology and conservation of Formosan clouded leopard, its prey, and other sympatric carnivores in southern Taiwan. PhD Dissertation: Virginia Tech, Blacksburg, Virginia (2007).
- Brodie, J. F. Is research effort allocated efficiently for conservation? Felidae as a global case study. Biodivers. Conserv. 18, 2927–2939 (2009).
- 24. Hearn, A., Sanderson, J., Ross, J., Wilting, A. & Sunarto, S. *Neofelis diardi* ssp. *borneensis*. The IUCN Red List of Threatened Species. Version 2015.2. www.iucnredlist.org (Accessed 7 June 2016) (2008).
- Hedges, L., Morrant, D. S., Campos-Arceiz, A. & Clements, G. R. Feasibility of using scent-baited hair traps to monitor carnivore populations in Peninsular Malaysia. Trop. Conserv. Sci. 8, 975–982 (2015).
- Phillipps, Q. & Phillipps, K. Phillips' Field Guide to the Mammals of Borneo and Their Ecology. Princeton, N. J.: Princeton University Press (2016).
- 27. Li, J. *et al.* A communal sign post of snow leopards (Panthera uncia) and other species on the Tibetan Plateau, China. *Int. J. Biodivers.* **2013**, 370905 (2013).
- Bothma, J. P. & le Riche, E. A. N. Evidence of the use of rubbing, scent marking and scratching posts by Kalahari leopards. J. Arid. Environ. 29, 511–517 (1995).
- Wolf, M. & Ale, S. Signs at the top: habitat features influencing snow leopard Uncia uncia activity in Sagarmatha National Park, Nepal. J. Mamm. 90, 604–611 (2009).
- Ghoddousi, A. et al. 2008. Territorial marking by the Persian Leopard (Panthera pardus saxicolor Pocock, 1927) in Bamu National Park, Iran. Zool. Middle East 44, 101–103 (2008).
- 31. Nowell, K. & Jackson, P. Wild cats: status survey and conservation action plan. International Union for Conservation of Nature: Gland, Switzerland (1996).
- 32. Austin, S. C. Ecology of sympatric carnivores in Khao Yai National Park, Thailand. Ph.D. dissertation, Texas A&M University-Kingsville and Texas A&M University-College Station, Kingsville and College Station (2002).
- Grassman, L. I., Tewes, M. E., Silvy, N. J. & Kreetiyutanont, K. Ecology of three sympatric felids in a mixed evergreen forest in northcentral Thailand. J. Mammal. 86, 29–38 (2005).
- Burton, A. C. *et al.* Wildlife camera trapping: a review and recommendations for linking surveys to ecological processes. J. Appl. Ecol. 52, 675–685 (2015).
- 35. Mysterud, A. & Ims, R. A. Functional responses in habitat use: availability influences relative use in trade-off situations. *Ecology* **79**, 1435–1441 (1998).
- Cannon, C. H., Curran, L. M., Marshall, A. J. & Leighton, M. Beyond mast-fruiting events: Community asynchrony and individual dormancy dominate woody plant reproductive behavior across seven Bornean forest types. *Curr. Sci.* 93, 1558–1566 (2007).
- Marshall, A. J., Beaudrot, L. & Wittmer, H. U. Responses of primates and other frugivorous vertebrates to plant resource variability over space and time at Gunung Palung National Park. Int. J. Primatol. 35, 1178–1201 (2014).
- Allen, M. L., Yovovich, V. & Wilmers, C. C. Evaluating the responses of a territorial solitary carnivore to potential mates and competitors. Sci. Reports. 6, 27257 (2016).
- Johnson, A. E., Knott, C. D., Pamungkas, B., Pasaribu, M. & Marshall, A. J. 2005. A survey of the orangutan (*Pongo pygmaeus wurmbii*) population in and around Gunung Palung National Park, West Kalimantan, Indonesia based on nest counts. *Biol. Conserv.* 121, 495–507 (2005).
- 40. Marshall, A. J., Cannon, C. H. & Leighton, M. 2009. Competition and niche overlap between gibbons (*Hylobates albibarbis*) and other frugivorous vertebrates in Gunung Palung National Park, West Kalimantan, Indonesia. In Lappan, S. & Whittaker, D. J. (eds) The gibbons: New perspectives on small ape socioecology and population biology. New York: Springer. Pp. 161–188 (2009).
- Marshall, A. J. Effects of habitat quality on primate populations in Kalimantan: gibbons and leaf monkeys as case studies. In Supriatna, J. & Gursky, S. L. (Eds) Indonesian Primates. New York: Springer. Pp. 157–177 (2010).
- Cannon, C. H., Curran, L. M., Marshall, A. J. & Leighton, M. Long-term reproductive behavior of woody plants across seven Bornean forest types in the Gunung Palung National Park, Indonesia: suprannual synchrony, temporal productivity, and fruiting diversity. *Ecol. Lett.* 10, 956–969 (2007b).
- 43. Marshall, A. J. Are montane forests demographic sinks for Bornean white-bearded gibbons? *Biotropica* 41, 257–267 (2009).
- R Core Team. R: A language and environment for statistical computing. R foundation for statistical computing, Vienna, Austria. ISBN 3-900051-07-0, URL http://www.R-project.org/ (2015).

- 45. Hebblewhite, M., Paquet, P. C., Pletscher, D. H., Lessard, R. B. & Callaghan, C. J. Development and application of a ratio estimator to estimate wolf kill rates and variance in a multiple-prey system. *Wildl. Soc. Bull.* **31**, 933–946 (2003).
- 46. Sokal, R. S. & Rohlf, F. J. Introduction to biostatistics. W. H. Freeman and Company (1987).
- 47. Johnson, W. E. et al. The late Miocene radiation of modern Felidae: a genetic assessment. Science 311, 73–77 (2006).
- 48. De Boer, J. N. The age of olfactory cues functioning in chemocommunication among male domestic cats. *Behav. Process.* 2, 209–225 (1977).
- 49. Feldman, H. N. Methods of scent marking in the domestic cat. Can. J. Zoo. 72, 1093-1099 (1994).
- Natoli, E., Baggio, A. & Pontier, D. Male and female agonistic and affiliative relationships in a social group of farm cats (Felis catus L.). Behav. Process. 53, 137–143 (2001).
- 51. McBride, R. & McBride, C. Photographic evidence of Florida Panthers claw-marking logs. Southeast. Nat. 10, 384-386 (2011).
- 52. Harrison, R. L. Chemical attractants for Central American felids. *Wildl. Soc. Bull.* **25**, 93–97 (1997).
- 53. Wielebnowski, N. & Brown, J. L. Behavioral correlates of physiological estrus in cheetahs. Zoo Bio. 17, 193–209 (1998).
- Marnewick, K. A., Bothma, J. D. P. & Verdoorn, G. H. Using camera-trapping to investigate the use of a tree as a scent-marking post by cheetahs in the Thabazimbi district. S. Afr. J. Wildl. Res. 36, 139–145 (2006).
- 55. Robinson, I. H. & Delibes, M. The distribution of faeces by the Spanish lynx (Felis pardina). J. Zool. 216, 577-582 (1988).
- Crowley, S. M., Hodder, D. P. & Larsen, K. W. Canada Lynx (*Lynx canadensis*) detection and behaviour using remote cameras during the breeding season. *Can. Field Nat.* 127, 310–318 (2014).
- 57. Allen, M. L., Wallace, C. F. & Wilmers, C. C. Patterns in bobcat (*Lynx rufus*) scent marking and communication behaviours. *J. Ethol.* 33, 9–14 (2015).
- Rodgers, T. W., Giacalone, J., Heskea, E. J. & Pawlikowskie, N. C. Communal latrines act as potentially important communication centers in ocelots *Leopardus pardalis*. *Mamm. Biol.* 80, 380–384 (2015).
- 59. Palomares F. et al. High Proportion of Male Faeces in Jaguar Populations. PLoS One 7, e52923 (2012).
- Portella, T. P., Bilski, D. R., Passos, F. C. & Pie, M. R. Assessing the efficacy of hair snares as a method for noninvasive sampling of Neotropical felids. Zoologia 30, 49–54 (2013).
- Soler, L., Lucherini, M., Manfredi, C., Ciuccio, M. & Casanave, E. B. Characteristics of defecation sites of the Geoffroy's cat Leopardus geoffroyi. *Mastozool. Neotrop.* 16, 485–489 (2009).
- 62. Braczkowski, A. & L. Watson. Observations of leopard and caracal responses to novel scents in South Africa. *Cat News* 58, 13–15 (2013).
- 63. Hart, J. A., Katembo, M. & Punga, K. Diet, prey selection and ecological relations of leopard and golden cat in the Ituri Forest, Zaire. *Afr. J. Ecol.* **34**, 364–379 (1996).
- Hill, J. O., Pavlik, E. J., Smith III, G. L., Burghardt, G. M. & Coulson, P. B. Species-characteristic responses to catnip by undomesticated felids. J. Chem. Ecol. 2, 239–253 (1976).
- 65. Umapathy, G. *et al.* Estrus behavior and fecal steroid profiles in the Asiatic lion (*Panthera leo persica*) during natural and gonadotropin-induced estrus. *Anim. Reprod. Sci.* **101**, 313–325 (2007).
- 66. Lehmann, M. B., Funston, P. J., Owen, C. R. & Slotow, R. Home range utilisation and territorial behaviour of lions (*Panthera leo*) on Karongwe Game Reserve, South Africa. *PloS One* 3, e3998 (2008).
- 67. Nilsson, S. *et al.* Behavioral responses to mammalian blood odor and a blood odor component in four species of large carnivores. *PloS One* **9**, e112694 (2014).
- 68. Macri, A. M. & Patterson-Kane, E. Behavioural analysis of solitary versus socially housed snow leopards (*Panthera uncia*), with the provision of simulated social contact. *Appl. Anim. Behav. Sci.* **130**, 115–123 (2011).

#### Acknowledgements

Permission to conduct research at Gunung Palung National Park was kindly granted by the State Ministry of Research, Technology and Higher Education (KEMENRISTEKDIKTI), the Directorate of Natural Resources and Ecosystems (KSDAE), and the Gunung Palung National Park Bureau (BTNGP). We are grateful to Universitas Tanjungpura for counterpart support, the University of Michigan and Victoria University of Wellington for funding, and Rhande, Surya, Mi'an, and Jakaria for maintaining the cameras.

#### **Author Contributions**

H.U.W., A.J.M. and M.L.A. conceived of and designed the experiments. H.U.W., E.S., S.J. and A.J.M. performed the fieldwork. S.J. collated clouded leopard videos. M.L.A. interpreted clouded leopard behaviours in videos, performed the felid communication literature review, and performed the statistical analyses. A.J.M. and M.L.A. produced the figures. A.J.M. and H.U.W. acquired funding for the project. M.L.A., H.U.W. and A.J.M. wrote and revised the manuscript. E.S. and S.J. revised the manuscript.

#### Additional Information

Supplementary information accompanies this paper at http://www.nature.com/srep

Competing financial interests: The authors declare no competing financial interests.

How to cite this article: Allen, M. L. *et al.* Scent marking in Sunda clouded leopards (*Neofelis diardi*): novel observations close a key gap in understanding felid communication behaviours. *Sci. Rep.* **6**, 35433; doi: 10.1038/ srep35433 (2016).

This work is licensed under a Creative Commons Attribution 4.0 International License. The images or other third party material in this article are included in the article's Creative Commons license, unless indicated otherwise in the credit line; if the material is not included under the Creative Commons license, users will need to obtain permission from the license holder to reproduce the material. To view a copy of this license, visit http://creativecommons.org/licenses/by/4.0/

© The Author(s) 2016